MVA practical

April 18 Jack Faber

Elements of Scene Size up

- Who you are
- Where you are
- What you see
- Trapped or in the creek
- Injuries
- Roadway blockage
- Command name

Page:Two car accident with possible injuries

You are first on scene and are in 5522




- Paged one car rollover accident
- You are first on scene
- You arrive in 5522
- Please ignore the wrecker



Paged: Possible injury accident

You are first on scene with 5522



Paged: Two car injury accident

You are first on scene in 5522

Ignore the emergency personel on scene



Paged: Abandoned car off the road

You on first on scene in POV with radio



Paged 3 car accident with deputies on scene


You are first SLFPD on scene in 5522



- Paged: One car accident
- You are first on scene in 5502




- Paged:2 car injury accident
- You are first on scene in 5522




- Paged:Two car injury accident
- You are first on scene in 5522



- Rollover accident
- Two cars involvedd



Multiple car accident



Traffic control radio protocal

- You Me
- Lower traffic and upper traffic
- Last car description

Radio dialog

- L:Upper/lower I have 2 vehicles waiting
- U:Lower/upper you can send
- L:Sending
- L:Last car blue subaru
- U:I have your last car Lower sending
- L:copy
- U:Last car dark pickup
- •

Apparatus placement

- Protect scene with angle parking
- Reduce lights during night
- Leave room for incoming vehicles

Ambulance

State

Wrecker

Keep vechiles on one side

POV placement

- Park away from scene when possible
- Park to block if necessary
- Leave keys in car
- Turn lights off but flashers ok

Road closures

- Coordinate with IC
- Signs and cones
- Be courteous with drivers
- Stay out of roadway
- If problems notify command and SO

Patient packaging

- Protect spinal column
- Monitor vitals
- Keep patient warm/cool
- Keep assuring patient
- Roll/slide/roll
- Only move sideways to move up or down
- Practice